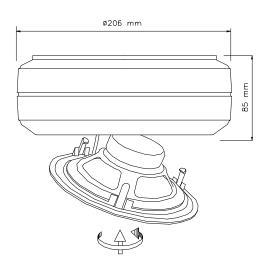


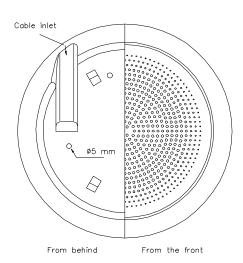


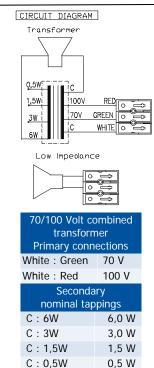
## **BLC-550(T)**

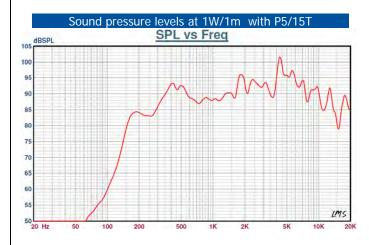
Commercial Audio Solutions Ltd The Old Barn, Whitecroft Farm Strines, Derbyshire. SK22 3AH. Tel: 01663 767888

www.commercialaudiosolutions.com









Specifications	
Material / Color	ABS / RAL 9010
Mounting	Screws (max ø5mm)
Termination	Spring clamp
Weight w/transformer	0,93 kg
IP-rating	NA
Max. / min. amb. temp	90°C / -20°C
Rated / max. power	6 W / 8 W
SPL 1W/1m	90 dB
SPL rated power	97 dB
Effective freq. range	140 – 20000 Hz
Dispersion (-6dB) 1kHz / 4kHz	110° / 55°
Options	Impedances, colors, labels

## **Installation, Operation and Maintenance Procedures**

- Open the loudspeaker by turning the grill counter clockwise.
- Lead cable through cable inlet, connect to terminal (70V or 100V) and select required tapping on transformer.
- Screw the cabinet to the wall or ceiling with four screws.
- Screw the loudspeaker front gently clockwise into fixed position
- For optimum performance, always use the correct voltage / power and operate within the frequency limits as stated.
- Do <u>not</u> open loudspeaker when energized.
- Available in clean room version BLC-550CR
- This loudspeaker is supplied with a two years warranty against defective workmanship.

 $\epsilon$ 

Rev. 22.11.2016