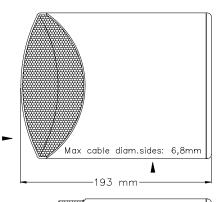


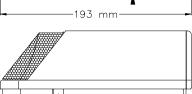


CP-6 (T)

Commercial Audio Solutions Ltd The Old Barn, Whitecroft Farm Strines, Derbyshire. SK22 3AH. Tel: 01663 767888

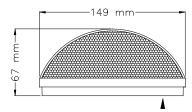
www.commercialaudiosolutions.com

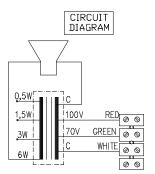




Max cable diam. back: 14,5mm

∍]≼গবেই99





707 TOO VOIL COITIDITICU		
transformer		
Primary connections		
White : Green	70 V	
White : Red	100 V	
Secondary		
nominal tappings		
C:6W	6,0 W	
C: 3W	3,0 W	
C: 1,5W	1,5 W	
C: 0,5W	0,5 W	



Specifications			
Material / Color	ABS / RAL 9010		
Mounting	3 Screws		
Termination	Internal screw connections		
Weight w/transformer	0,6 kg		
Max. / min. amb. temp	90°C / -20°C		
Rated / max. power	6 W / 10 W		
SPL 1W/1m	86 dB		
SPL rated power	94 dB		
Effective freq. range	170 – 20000 Hz		
Dispersion (-6dB) 1kHz / 4kHz	130° / 175°		
Options	Impedance, colors, labels		

Installation, Operation and Maintenance Procedures

- To open the loudspeaker, press the two clips on each side of the loudspeaker and separate the cabinet from the chassis.
- Enter the cable through a suitable cable entrance.
- Fasten the chassis to the wall or roof with three screws.
- Clip the cabinet on to the chassis after termination.
- For optimum performance, always use the correct voltage / power and operate within the frequency limits as stated.
- Do <u>not</u> open the loudspeaker when energized.
- This loudspeaker is supplied with a two years warranty against defective workmanship.

■ Cable entries

 ϵ